Common Control Facilities

Summary of session 2 LHC-CP workshop June 2003

- Alarms
- Logging
- Post Mortem
- DIP
- Middleware
- OASIS
- Architecture
- Timing
- Naming

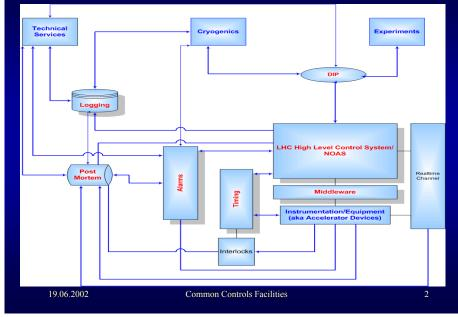
Maciej Peryt Jörg Wenninger Wayne Salter Kris Kostro Javier Serrano Eugenia Hatzian Julian Lewis

Ronny Biller

19.06.2002

Common Controls Facilities

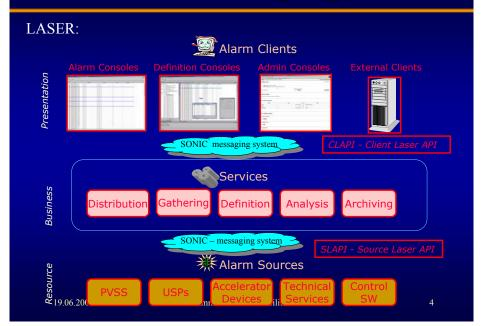
Context



Alarms

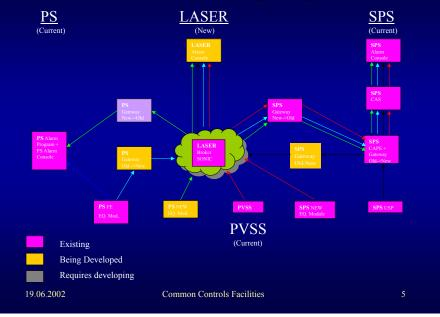
- Two "current" systems
 - The PS alarm system
 - The SPS, CERN technical services and safety alarm system
- One new system
 - LASER: Lhc Alarm SERvice using the 'new' technology
 - Source API: 'C' or Java, J2EE Application Server EJB's, JMS (SONIC messaging system), Client API: Java, NetBeans / using the Gui Platform (GP) wrapper for alarm consoles
- Alarm team needs to provide:
 - a continuous service to our existing users:
 - graceful transitions from 'current' to 'new'.
- NB: PARTS OF THE CURRENT SYSTEM WILL REMAIN BEYOND 2004...

Where are we going ?



19.06.2002

Where are we going ?



TT40 & QRL

- What we will guarantee for the above:
 - alarm consoles to display alarms from any source:
 - current alarm consoles
 - current alarm archive
 - use the above to test and verify the LASER prototype
- Hope to provide a LASER vertical slice with new alarm consoles and integrated archive
- We will have alarm facilities for TT40 and QRL.
- Questions:
 - FESA?
 - Databases: A mess
 - DIP: Do we need two means of inter-domain connectivity?
 - Alarm Review Process? What is, and is not, an alarm, and its resulting priority must be given serious, and professional consideration.

10	07	20	00	
19	.06	-20	02	

Common Controls Facilities

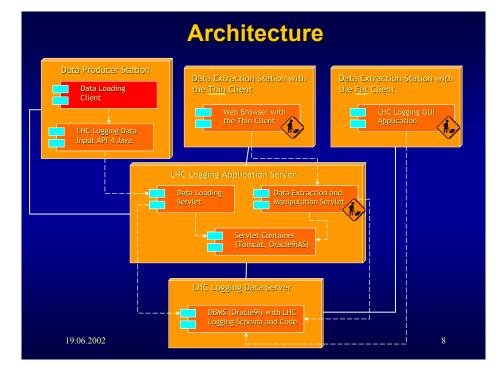
6

Logging

- Analysis, design, procurement of Logging Facilities for future LHC Controls System
- Within the scope is:
 - Analyze experience, capture requirements
 - Implement first version to support QRL
 - Logging data from TT40 extraction tests.
 - Investigate interface with Alarms and Post-Mortem systems

Objectives

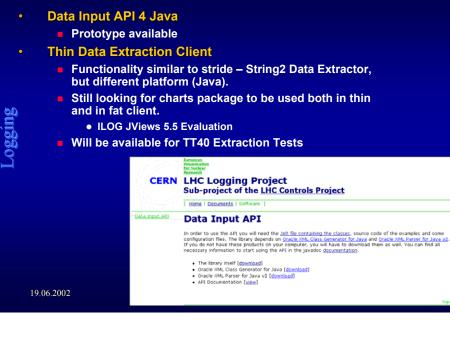
- Establish logging facility for TT40 and QRL, scalable to LHC
- Major project review after initial validation



19.06.2002

Logging

Logging: components



Next step: TT40 Extraction Tests

- API to be tested by SPS 2001.
- · We need to test the full chain with real data:
 - Equipment \rightarrow CMW \rightarrow Logging \rightarrow query.
- Logging on cycle basis: higher data rates than initially assumed.
- Still not clear what data types apart from scalar data will be stored.
 - We expect to store vectors of numbers like profile data.
- If OK for TT40, then QRL should be satisfied too.
 - QRL: waiting for the clients to show up!

TT40: a functionality showcase.

We are (finally) ready to log data.

19.06.2002	19	06	200)2	
------------	----	----	-----	----	--

Logging

Common Controls Facilities

Post Mortem

Importance of the post mortem system stressed.

Post Mortem

• To understand when, why and how interlocks are triggered.

• To determine the initial cause of a 'problem', to adjust interlock thresholds... we must be able to see the last moments before the beam disappears in the dump block !

Post-mortem ingredients

- Every LHC equipment and diagnostics system must implement a circular PM buffer of appropriate depth holding the latest data (example : last 1000 turns for beam instruments ...).
- Data must be time-stamped to ~ ms or μ s depending on type.
- The PM buffer must be frozen by an external post-mortem event or by self-triggering.
- The PM data must be combined to form the post-mortem event data: size ~ few Gbytes.
- The PM data must be automatically analyzed. 'Digested' information must be generated for operations.
- The PM data must be stored the most relevant data must be stored for the lifetime of the LHC. Some of it will be important for INB.

Mortem

Post

PM Data

- Data should be self-describing
 - An 'event builder' is required to :
 - assemble the data (push or pull ?).
 - assign it a unique PM event number (key).
 - verify data integrity and completeness.
 - store the data on disk for immediate analysis.
 - possibly send it to long term storage
- Wading through it to find information of relevance will need to be fast, intelligent, automatic etc.
- > A look towards the experiments
 - Huge amounts of data per event and the tools to deal with it

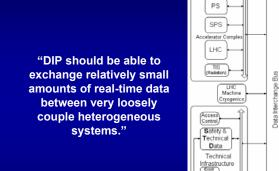


Post Mortem

• Milestone # 1 : sector commissioning in 2005 !

HELP NEEDED!!!

Common Controls Facilities



DIP

Phase II

- Review user requirements
- Identify system requirements
- Review products in use at CERN for applicability
- Define the DIP protocol end of 1st quarter 2003
- Select a suitable product
- Develop a prototype implementation of DIP API for end of 2nd quarter 2003
- User and system requirements discussed at length
- 5 possible products considered for potential prototyping
- 2/5 selected for prototyping some wrangling

Some DIPPY assumptions

Common Controls Facilities

- On reconnect the client can decide either to get automatically the 'current' value for all the data items she subscribes to or not to get it
- On-change or at fixed frequency data exchange
- DIP should support arrays but not necessarily more complex structured data.
- Self-describing data not necessary
- Security

19.06.2002

- Simple authentication mechanism
- Administration
 - Status of system, is a publisher alive etc. etc.
- Support
 - API
 - Servers etc.

ATLAS

CMS DCS

ALICE

DCS

LHC-b ECS

14

ATLAS LAr + He

Cryogenics & Magnets

CMS

Cryogenic: & Magnet

Alice Spectr. Magnets

> LHC-b Magnet

Entities considered for Data Interchange

Detexchange.ved CHS Aug 95

DCS

DIP

DIP

DIP

Status

- SonicMQ selected as first candidate implementation of DIP API nearing completion and tests expected to start soon
- Choice between Oracle AQ and DIM for 2nd candidate
 DIM chosen
- Evaluation of second product to be followed by selection of one of the evaluated products
- DIP definition planned for early 3rd quarter 2003
 - DIP prototype implementation 3rd quarter 2003 for the QRL tests
 - AB-CO to decide whether to use DIP for the alarm system?
 - DIP requirements not equal Alarms requirements



Deployment status

- Access to existing PS & SPS equipment via CMW
 - Deployed in PS since 2002
 - Deployed in SPS as SL-Equip gateway for Excel passerelle and RF, can also be deployed natively on LynxOS F-E
 - Gateway for CESAR (EA renovation) to access all EA equipment
- TT40

DIP

- Generic Biscoto CMW server developed and tested with BCTFI
- Other Biscoto instruments: BPMI, BTVP
- Via CMW Equip servers: beam loss (BLR), SPS orbit (MOPOS), other?
- Currently helping to set up "shot-by-shot" logging using subscription.
- Beam Interlock System (BIC), currently under development, is using PS-type CMW server.
- LHC
 - Power converters, QPS, and RF development ongoing

CMW Conclusions

- CMW in The AB/CO standard for remote equipment access
- The infrastructure is finalized

C++ applications

C++

device servers

Device/property - get/set pub/sub

CMW provides the low-level RDA API

RDA

Data container

Cycle selector

Java clients

Acquisition stamping

Java application:

Java

evice serve

- Existing PS/SPS equipment is accessible
- Requirements for TT40 commissioning, HW commissioning, LHC, as far as known, have been addressed. Working closely with equipment groups, CO/AP and operation.
- To do

19.06.2002

- The upcoming equipment server framework has to be integrated.
- PVSS has to be interfaced with CMW
- Standardize usage of CMW across various servers
- Exploit full potential of CMW servers.
- Develop CMW server for FECOMSA standard front-end server framework

19

Middleware - Guided tour

CMW C++ servers

Admin facilities

Naming & configuration

Performance looks good



Conclusions - Development

- Software Development Process (analysis, implementation, tools, build, version control etc.) is well established and used successfully already in several projects
- Set of recommended tools is available
- 21st technology firmly embraced
- 3-tier has been chosen
- Using J2EE/EJB to implement it (Industry standard, Cool and component based)
 - Several projects (CESAR, LASER, SPS2001) are using 3-tier (J2EE/EJB) architecture => built up confidence
 - New projects (BIC, OASIS) are adopting this architecture
- Challenge: setup/tune the Application Servers to achieve the performance, reliability & availability needed for critical applications (J2EE WG)
- Cesar and TT40 tests will be a validation

Conclusions - Development Development High level controls components are prepared, based on experience with operating large machines: PS, SPS, Transfer Lines, LEP and the commonalities between them: LHC controls applications software will be based on • Software technology choices and standard components made for ~ SPS2001, CESAR, LASER Architecture • The infrastructure deployed for those projects Aim for common solutions A clear AB/CO objective is to reduce diversity in the available CO solutions and deploy common services and components across all accelerators Controls, Projects progressing well, driven by realistic objectives based on the requirements for TT40 tests and other LHC major milestones SPS and TT40 will be used as test beds for our new controls Level infrastructure and software technology choices Need to clarify controls requirements for the next LHC major High milestones for 2004 and beyond and start preparing for them 19.06.2002 **Common Controls Facilities**

Development

~

Controls, Architecture

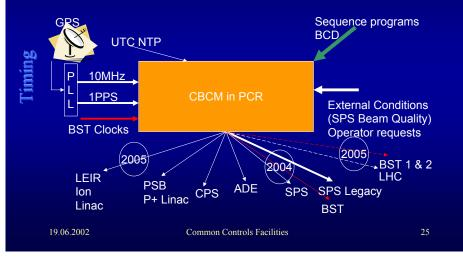
Level

High

•

Timing

All the CERN accelerators will share the same Lego for timing. Generation, Transmission, Reception hardware. The software drivers and high level equipment access is also shared.



LHC

- LHC GMT driven from CBCM
- LHC BST driven from CBCM
- Same hardware used in PS and SPS
- Same software used in PS and SPS
- Strongly UTC time based
- Telegrams

19.06.2002

Timing

Strongly coupled with the SPS during beam transfers

Common Controls Facilities

Incomina

26

Hardware

- Lot of development and prototyping
 - CTRA VME Timing receiver
 - CTRP Timing receiver module
 - CTRV, VME version of the CTRP
 - Prototype BST master card based on the same PCB used in the CTGU
 - CTGU
 - CTGSW
 - Keeping Time with UTC CTGSY Card
 - Optical, ECL, TTL fan outs etc. etc.
- Signal delivery another big job
 - GMT
 - 10MHz
 - LHC Injection & SPS Extraction Pulses

•	TT40		
	Cool		
•	CBCM		
	Big effort		
	Planned for use in SPS 2	2004 LEIR startup 2005,	
	LHC startup 2006		
	Sequences, Sequence N	lanager, Sequence Editor,	
	Sequences, Sequence w	lanager, Sequence Eulior,	
cern.	ps app choosebestseg ChooseBestSeg		
	psapp.choosebestsec.chooseBestSec Search View Specialist Help	BANK DOOMDRAFTON DASKAN KOTOR: Ent BCD Incomercy 17%	
in Esli	Search View Specialist Help 135637 28 Auto 18 Terrane 18 Case 18 Instruct 18 Sent 1 Weeker 19 Editor	The law science for general set	FT 8
t Jun 03	Search View Specialist Inte 135637 III Ant III Internet III Clean III Internet III State IIII Internet III Clean III Internet III State IIII Internet III Clean III Internet I	HALL CONTRACTION CONTRACTOR OF A DECEMBER OF A DEC	8
le Esli 1 Jun 03 DCDs Ca	Search View Speciality Index 1994/27 - Anna		8
t Jun 03	Search View Specialer Help 1306/37 Tal and Televis State Sta		8
le Esli 1 Jun 03 DCDs Ca	Search Vers Speciale Hele 1995/97 Search Sea		8
le Esli 1 Jun 03 DCDs Ca	Search Vers Speciale hete 135557 wir Speciale State of Special Specia		8
le Esli 1 Jun 03 DCDs Ca	Search Verse Speciality Indep 1996/27 With Search Verse Control Hardwood Search Verse Ver		E1 8
le Esli 1 Jun 03 DCDs Ca	Search Vers. Speciality Hell: 1995/937 Sec. 2014 Hell: 1995/937 Sec.		E C
le Edil 1 Jun 03 ICDis Ca	Search Verse Speciality Implementation Control Contro Control Control		e e
le Edit 1 Jun 03 ICD's Ca Leeti 1	Startin Verse, Speciality Metric Control Section Secti		8
le Edil 1 Jun 03 ICDis Ca	Search Verse Speciality Implementation Control Contro Control Control		
le Edil 1 Jun 03 ICDis Ca	Startin Verse, Speciality Metric Control Section Secti		
te Edd 1 Jun 03 BCDs Ca Leet 1	Starting March Mark Starting Market Mark Market Ma		
er Gill 1 Jan 03 ICDs Ca Level	Name Note:		
er Gill 1 Jan 03 ICDs Ca Level	Name Speciality Implementation Control Speciality Implementation Control Speciality Control Speciality Control Speciality Control Speciality		
te Gill 1 Jan 03 BCDs Ga Level 2 2 2 2 2 2 2 3 3 3 1 1 Fait	Name Speciality Implementation Control Speciality Implementation Control Speciality Control Speciality Control Speciality Control Speciality		

19.06.2002

Timing

OASIS

Open Analogue Signals Information System

Main goal: to satisfy the user requirements gathered by the LHC-CP Analogue Signals Working Group

OASIS

- Aim to use 3-tier architecture
- GUI Application: written in Java. Based EdPlot package
- Middle tier: Enterprise Java Beans on a J2EE server machine.
- Front ends:
 - Equipment Modules using CMW for communication.
 - Real-time task written in C++
 - •Linux driver written for the CompactPCI multiplexer modules.

19.06.2002

Common Controls Facilities

29

Hardware

- CompactPCI with Concurrent Technologies CPU running Linux.
- Acqiris DC270 digitizer modules (4 channel, 250 MHz BW, 1Gs/s).
- Pickering 40-745-501 4 to 1 RF multiplexer (1 GHz BW).
- Acqiris CC105 crate (7.5A on 12V supply). We might switch to Wiener in the future.
- 19.06.2002

OASIS

C

19.06.2002

.

Common Controls Facilities

30

OASIS: Conclusions

- No major technical stumbling blocks ahead.
- FE Software finished.
- GUI well underway.
- Middle tier designed. Implementation will benefit from AB-CO-AP support.

Naming of parts

Ronny's point is...

- ☑ The amount of information in LHC is huge
- ☑ The relations between the information is multiple and depending on the user's point of view
- ☑ *Identification* is needed
- ☑ A naming/coding schema is a *convention*
- $\ensuremath{\boxtimes}$ $\ensuremath{\boxtimes}$ We can argue for hours... years and still not agree
- ☑ The "name" cannot be a *mnemonic* any more
- ☑ Existing names must be published and used as reference
- Related information for different usage must be centralized, published and accessible
- ☑ Names could be assembled from the info, *on the fly*...

OASIS

Existing Documents

Document	Title	Naming Example									
LHC-PM-QA-206	LHC Part Identification	HCMCSME001-AA000001									
LHC-PM-QA-204	Equipment Naming Conventions	MCSBA.13L1.B1									
LHC-QI-QA-0002	Naming Conventions for Cryogenic Instrumentation	MB.C32L1/TE821 (In cryo-assembly LBBLA.32L1)									
LHC-QRL-QA-0004	Naming Convention for the QRL	QRLAC.E31R3/CV911									
LHC-DQ-ES-0003	Description of QPS Signals in LHC	UExt, QD0, from DQQDL									
This is the type of signal we want to get to in order to obtain information after a quench19.06.2002Common Controls Facilities33											

⇔Back • → • ② ② ঐ 🖓 ◎Search 🐨 Favor			Contractor 1
	nain.tree?cookie=1858734&p_top_id=1647400&p_top_type=START&p_open_id=	=16593348p_open_type=CRYO	ASSY 👱 ぞ Go Lir
→ 31R8 → 32R8 Name	esembly : Main Info e of the Assembly: LBBLA ription: Arc Dipole type B Cryo-Assemb	olv. Anode on	Half Cell:
	eft, Cryo-Magnet Extremity Type A		32L1
H 34L1	,,, .,,		
<mark>⊢⊜</mark> 33L1			
- 32L1 Physical	Parameters Beam Related Components Interconnects	Electrical Circuit	Interfaces S
u pi machine Compon∈		Electrical Circuit	
- TLQOAN.32L1	ed Distances in Metres from IP1 in s-coordinate along t	the Collider "Source L	avout Datahase"
- LBBLA.32L1 Cumulate Magnets			.,
	1 - Main Dipole Coldmass (MB.C32L1.B1 and MB.C32	L1.B2)	
19-1 QRL 32L1	Double Aperture on Two B	Million of the	
T HT QRLMC.33L1	LHC Version	6.401	
- QRIOA.C33L1	Magnetic Centre (m)	25110.4525	
	Magnetic Length (m)	14.3	
GRIAA.A33L1 MCS.C32	2L1.B1 - MBB, (Spool Piece Corrector)		
GRELA A33L1	Beam 1		
GRICA.A33L1	LHC Version	6.401	
QRLLB.B33L1 QRIOA.B33L1	Magnetic Centre (m)	25117.8765	
	Magnetic Centre (m) Magnetic Length (m)	.11	
	Magnetic Length (m) 2L1.B2 - MBB, (Spool Piece Corrector)	.11	
QRLAB.31L1	Eeam 2		
- 👕 Pipes 32L1	LHC Version	6 401	
Cables 32L1		6.401	
-• 31L1	Magnetic Centre (m)	25117.8765	
H 30L1	Magnetic Length (m)	.11	

connected po	art SOUL Internal: 202 mm						inne: 110								1221 64				-	f
	wordses : 040605 16:28:07						ane: 114	55	-		_			opuseo	10210		_		3400	1. cas
100.0									Mer 10038 Cortes											
5008.8-											1				r	r				
588.8 -									(14) 68	Transf.	10413	19412		0126	PE 100	0 1000	THE	The state		en fred læst
							-		84 (V2)	11612	11810	11101						19412	11412	
-588.8-									Cur 68	1165	1942	1445		25		12 1944		1415	19402 1	412 191
									Mini - TIBE 2 Mari: 1002 2 Carl 1 8											
- Martin											mes									ATT THE
-1100.0														-				11400		anti travi
-2988.0 -									G#:18	- au	190	1913		0126	ers 114	1140	11610	116/12	1940	
-2500.0	a.50 8.50 1.5		2.58 X Values	4.50		6.50	7.50		Ser 18											
fakara																				- Pro
Rat 3	lorn.chidslaters[j]an_	- downlow	.dPutty	di ako	net-core	d-Putty	100	cowl.cer	ud-PuTTY	1 Marca	VOWTLS-	stem 32%	nd.	-Cannes	ted port	5001	6			*50M

Overall Conclusions

- A lot of hard work has gone in, responsibility has been accepted and a lot of progress has been made. These are critical systems:
 - Alarms
 - New architecture in place, integration challenge ahead...
 - Logging
 - Ready for some real data
 - Post Mortem
 - Requirements clear, manpower needed
 - Analogue acquisition
 - Looks Very Cool, NB 3-tier dependency
 - Timing
 - Grand unification, a lot of new hardware, challenges ahead
 - High level Controls: development, support, architecture and implementation.
 - Kicking and screaming into the 21st century
 - Middleware
 - A lot of progress on an agreed common solution

Overall Conclusions

- Clear that the 3-tier architecture and the associated implementation on Oracle application server needs validation (as do other implementation choices).
- Use it appropriately i.e. choose the product with respect to the requirements
 - E.g 2000 lb gorillas like QPS
- Manpower issues abound... get defensive about what is taken on
- 24/7 Support will required...
 - Sonic MQ
 - Oracle application server
- Keep those milestones coming...

19.06.2002	Common Controls Facilities	37	19.06.2002	Common Controls Facilities

Thanks to all the speakers for a great set of very professional talks!

If I didn't know better, I'd almost think

we knew what we are doing!!!